YDAC INTERNATIONAL



Description:

This version of the pressure transmitter series HDA 4700 has been specially developed for use in safety circuits / safety functions as part of the functional safety of machinery and equipment up to PL d - Cat 3 (in accordance with ISO 13849).

The pressure transmitters are designed with two channels. Each channel consists of a sensor element and evaluation electronics. As a result, the pressure transmitter develops two separate and independent output signals in proportion to the pressure.

The safety function is tested by evaluating and comparing the two analogue output signals in a higher-level system.

The main fields of application are as sensor elements in mobile, safety-oriented systems such as load torque displays, load torque limitation in truck-mounted cranes or working platforms and much more.

Pressure Transmitter HDA 4700

Relative pressure

Accuracy 0.25 %

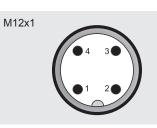


Increased Functional Safety

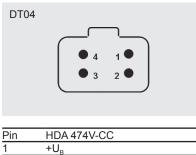
| Technical data:

Input data		05	10		100	100	050	100	000
Measuring ranges signal 1	bar	25	40	60	100	160	250	400	600
Measuring ranges signal 2	bar	25/40	40/60	60/100		160/250	250/400	400/600	600/1000
Overload pressures	bar	80	80	120	200	320	500	800	1200
Burst pressure	bar	200	200	300	500	800	1250	2000	2000
Mechanical connection			G ¹ / ₄ A ISO 1179-2 with 0.5 mm orifice						
Tightening torque, re					20 Nm				
Parts in contact with fluid ¹⁾					Mech. connection: Stainless steel				
					(2 x thin-film strain gauge) Seal: FKM				
Output data					Seal. FRI	VI			
Output signal 1 ²⁾					4 20 m	A 3-cond	uctor		
Output signal 2 ²⁾	4 20 mA, 3-conductor 4 20 mA, 3-conductor								
Accuracy acc. to DIN terminal based	≤ ± 0.25 % FS typ. ≤ ± 0.5 % FS max.								
Accuracy, B.F.S.L.									
noouracy, D.I.O.L.					≤ ± 0.15 % FS typ. ≤ ± 0.25 % FS max.				
Temperature comper Zero point	≤ ± 0.008 % FS / °C typ. ≤ ± 0.015 % FS / °C max.								
Temperature comper Span	≤ ± 0.008 % FS / °C typ. ≤ ± 0.015 % FS / °C max.								
Non-linearity acc. to terminal based	DIN 1	6086,				FS max.			
Hysteresis					≤±0.1 %	FS max.			
Repeatability	≤ ± 0.05 % FS								
Rise time	≤ 2 ms								
Long-term stability					≤±0.1 %	FS typ. /	year		
Environmental con	ditior	าร							
Compensated tempe					-25 +85	5 °C			
Operating temperatu	-40 +85 °C / -25 +85 °C								
Storage temperature	-40 +85 °C								
Medium temperature	-40 +85 °C / -25 +85 °C								
((- mark	EN 61000-6-1 / 2 / 3 / 4								
Vibration resistance DIN EN 60068-2-6 at	acc. t t 5 2	o 2000 Hz			≤ 20 g				
Shock resistance acc	c. to E	DIN EN (50068-2-	-27	≤ 100 g / 6 ms				
Protection class 4) ac	IP 67 / IP 69 (with attached mating connector) IP 6K9K								
Safety-related data		ISO 206							
Performance level									
Based on	DIN EN ISO 13849-1:2008								
PL	d								
Architecture					Category 3				
Other data									
Supply voltage					7 35 V DC (max. load resistance 250 Ω) 12 35 V DC (max. load resistance 500 Ω)				
Residual ripple of su	≤ 5 %								
Current consumption	≤ 50 mA								
Life expectancy					> 10 million cycles, 0 100 % FS				
Weight					~ 180 g				
Note: Reverse pola protection ar FS (Full Sca B.F.S.L. = B	e pro le) =	vided. relative	to comp				ge, overrio	de and sh	ort circuit
¹⁾ Other seal ²⁾ Other outp ³⁾ -25 °C with ⁴⁾ With moun	out sig า FK№	inals on 1 seal, -4	request 40 °C on	request	nondina n	rotection	class		
								G	HYDAC

Pin connections:



Pin	HDA 4746-CC
1	+U _B
2	Signal 2
3	0 V
4	Signal 1



1 11 1	
1	+U _B
2	0 V
3	Signal 2
4	Signal 1

Output

signal 2

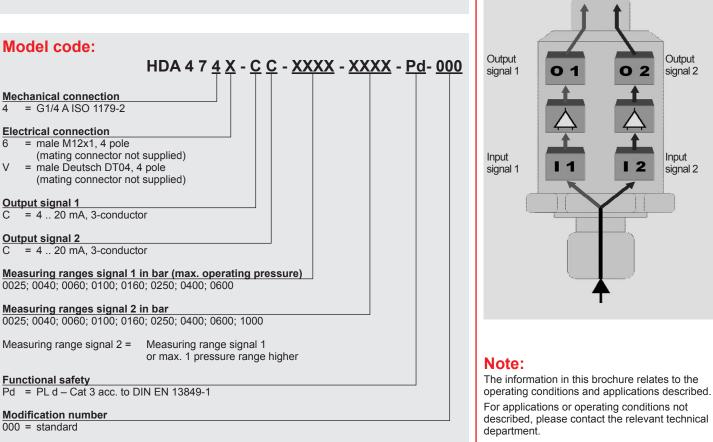
Input

signal 2

02

Block circuit diagram:

0 1



Appropriate accessories such as mating connectors can be found in the Accessories brochure.

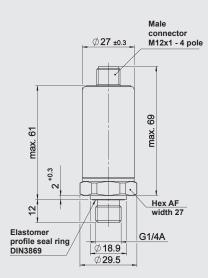
Subject to technical modifications.

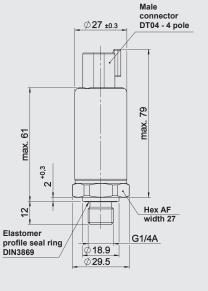
HYDAC ELECTRONIC GMBH

Hauptstr. 27, 66128 Saarbrücken Germany Phone +49 (0)6897 509-01 Fax +49 (0)6897 509-1726 e-mail: electronic@hydac.com Internet: www.hydac.com

EN 18.381.2/02.18

34 **HYDAC**





Accessories: